





Home (/)

Actran Productline Installation

Preliminary Note

This document contains all relevant instructions regarding the Actran software installation. Following this procedure ensures that you will easily have a working installation. Furthermore, this is the most efficient way for the FFT Support Team to help you solving any issue. It is thus strongly advised to strictly follow the guidelines below step by step. However in some special occasions, the guidelines cannot be followed (specific parallel installation, etc). In these situations, you can contact the FFT Support (http://www.fft.be/page/technical-support-related-enquiries) that will help you to choose the best option.

Supported Platforms

Actran has been compiled and tested for several platforms. Platforms are defined by the processor, the operating system, the runtime environment, etc. A Productline is a set of executables and libraries that correspond to a specific version of Actran for a specific platform.

Refer to the platform definitions document available here (https://www.fft.be/Actran-platform-definitions) to know which platforms are supported. Please contact FFT Support (http://www.fft.be/page/technical-support-related-enquiries) if your environment is not in this list.

Download Actran

The installers related to the different platforms can be downloaded from the MSC Download center (https://mscsoftware.flexnetoperations.com/ (https://mscsoftware.flexnetoperations.com/))

New release is also available on the FFT Website member area (www.fft.be (http://www.fft.be)).

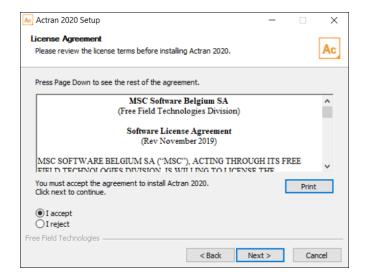
After downloading the Actran installer, please access to the Installation Section related to your platform by clicking:

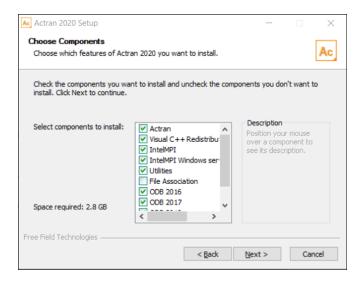
- · here for Windows Users
- here for Linux/Unix Users

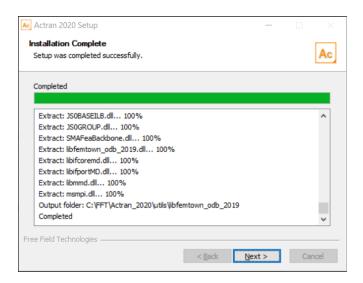
Installation on Windows Platforms

To set up Actran, please launch the .exe installer and follow the instructions.





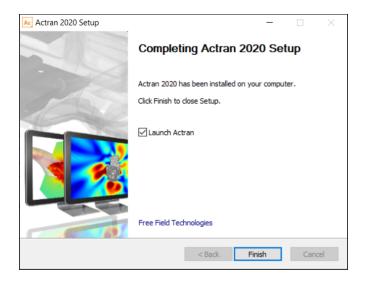




During the first installation of any Actran product, the installer defines the environment variable %ACTRAN_PATH% based on the installation directory. For next installations, the installer will automatically install the productline into the existing ACTRAN_PATH directory. The %ACTRAN_PATH% will be automatically added to the environment variable %PATH%.

WARNING

Windows Firewall may block some features of intelmpi pmi_proxy.exe on all public and private networks. If a *Windows Security Alert* pop-up appears, please press the button *Allow* access to allow pmi_proxy.exe to communicate on these networks.



Installation on Linux Platforms

To set up Actran, please launch the .run installer and follow the instructions. As an example, the installer related to the platform linux-libc212-x86-64 can be launched in a terminal using the following command:

sh linux-libc212-x86-64_Actran_2020.run

PREREQUISITES DETECTION

Before launching the installation process, the installer automatically detects prerequisites.

```
Warning: This computer program is protected by copyright law and international treaties. Unauthorized or any portion of it, may result in severe civil and criminal penalties.

Copyright 1998-2019 Free Field Technologies, a division of MSC Software Belgium SA, and its licensors.

Press 'Return' to continue...

Detecting prerequisites
linux [ yes ]
libux [ yes ]
libux -2.12 [ yes ] (2.17)

Detecting architecture on host suse1264vm
Intel Pentium 4 (Cedar Mill) / Pentium Extreme Edition (Presler) / Pentium D (Presler) / Xeon (Dempsey neIntel)
mmx sse sse2 sse3

Displaying license

Press 'Return' to continue...
```

AGREEMENTS

You should accept the FFT agreements by typing accept to continue the installation.

```
14.9 Customer acknowledges and agrees that any and all consulting services performed or to be perform urchase and use of the Software licenses. Customer further agrees that payment for Software licensed her ciated with the commencement, completion or delivery of consulting services.
14.10 The English language version of this Agreement is legally binding in case of any inconsistencies
Do you agree with the above terms?
Type "accept" to continue or "reject" to cancel the installation: accept
```

ACTRAN_PATH ENVIRONMENT VARIABLE DEFINITION

During the installation of any Actran product, the installer will first detect if the \$ACTRAN_PATH environment variable is already set. If it does not exist, the \$ACTRAN_PATH must be defined in the *.bashrc* and/or *.profile* files. For example:

```
export ACTRAN_PATH=/opt/fft
```

The suggested installation patch can be accepted or rejected by typing another installation path.

```
Installing Actran_2020
ACTRAN_PATH environment variable not set
enter the installation path:
```

If not provided, the \$ACTRAN_PATH can be specified directly during the installation.

```
Installing Actran_2020
ACTRAN PATH environment variable set, using existing installation directory /home/qa/fft install the c++ runtime library in /home/qa/fft? [Y/n]
```

For later installations, the installer will automatically install the productline into the existing \$ACTRAN_PATH directory.

INTEL MPI

At the end of the installation, an embedded version of Intel MPI (information (https://software.intel.com/en-us/intel-mpi-library)) for parallel computations will be installed. This embedded version can be directly used for parallel computations after proper sourcing of the productline.

Licensing

The MSC licensing tool can be downloaded from the MSC Download center (https://mscsoftware.flexnetoperations.com/ (https://mscsoftware.flexnetoperations.com/)) or from the FFT Website member area (www.fft.be (http://www.fft.be)).

To setup the Actran licensing, execute the installer downloaded and follow the given instructions. Then, to correctly pursue the installation, please refer to the Licensing Document (PDF) (https://www.fft.be/Licensing-installation).

Productline Tree

After the installation, the productline can be seen in the ACTRAN_PATH directory. The productline tree is the following:

- A sourcing< shell script which has the name of the productline (actran_2020) and comes with each productline. It is placed at the top level of the tree.
- The only other object at the top level of the tree is the root directory containing the productline itself (Actran_2020). The name of this directory is very important and cannot be modified (see afterwards).
- Inside the root directory of the productline, the bin directory contains all the executables and shell scripts callable by the user;
- Inside the root directory of the productline, the doc directory contains all the Actran User's guides;
- Inside the root directory of the productline, the lib directory contains all the required runtime libraries;
- Inside the root directory of the productline, the mpi directory contains the embedded version of Intel MPI;
- Inside the root directory of the productline, the user directory contains user defined data such as the materials library;
- Inside the root directory of the productline, the utils directory contains the odb2act utility;
- All the other subdirectories are used to launch at least one of the previous callable files (executables, shell scripts, Python scripts, etc).